

THE NEWSLETTER OF THE ST. LOUIS WATER GARDEN SOCIETY

WWW.SLWGS.ORG

APRIL 2022

## **BOTANIC GARDEN ARMCHAIR TOURS**

John Hensley has been a Master Gardener since 2008 and volunteers weekly at the Missouri Botanical Garden and is a member of the Master Gardener Speakers' Bureau.

He received the MoBot Dedication Award in 2010.



John Hensley

John was commissioned to lay Stephen Minister in 1988 and certified Stephen Leader in 1989.

Four of the most renowned botanic gardens have been chosen for their focus on water gardening. John and his wife have traveled the world touring and photographing

botanical gardens. To date, they have had the pleasure of visiting 15 gardens in the United States as well as in Spain and Sweden.

Some of the botanical gardens they have toured:

Alaska Botanical Garden, Anchorage; Boerner Botanical Garden, Milwaukee, Wisc.; Butchart Gardens, Vancouver Island; Chicago Botanic Garden; Green Bay Botanical Garden, Wisconsin; Kew Botanical Garden, London; Marie Selby Botanical Gardens, Sarasota; Naples Botanical Garden, Florida; Norfolk Botanical Garden, Virginia; Mitchell Park Horticultural Conservatory (The Dome) Milwaukee, Wisc.; Norton Arboretum, near Chicago; Olbrich Botanical

What: Botanic Garden Armchair Tours

Where: Kirkwood Community Center 111 S Geyer Rd, Rm# 200 A/B Kirkwood, MO 63122

When: Tuesday, April 19 th 7 p.m. - 9 p.m.

Who: John Hensley, Master Gardener

Garden, Madison, Wisc.; Powell Gardens, Kansas City, Elche Garden, a UNESCO World Heritage site in Elche, Spain; Rotary Botanical Garden, Janesville, Wisconsin: Santa Fe Botanical Garden; Visby Botanical Garden, Gotlande, Sweden.

Contact information:

BLUEMOON53@AOL.COM, 314.346.2010



Norfolk Botanical Garden, Virgina







April Showers Bring May Flowers .....and lots of Pond-O-Rama news.....

It's a great time to plant! Thiry of our Pond tour hosts are getting their ponds and gardens ready for our Pond-O-Rama tour, June 25-26, 2022.

Ticket books are at the printers and will be ready in the next week or so.

If you haven't renewed your membership, now is a great time to do so and receive your ticket as part of your membership.

The ticket books and brochures will be out at all our ticket seller locations this month.





Ticket books will be available at our general meetings for pick up, and ONLY at the designated times and places for our members. Can't make meetings.....no problem..... we can mail them to you.

Please send a check for \$3.00 per ticket to Carolyn Haus, 33 Bon Hills Drive, Olivette, MO 63132. Include your name, address, phone number, and email address. No tickets will be mailed after June 15<sup>th</sup>.

### Volunteers Needed:

Join us at Healthy Planet Natural Living Expo Sunday, May 15 from 10 AM to 4 PM Webster Groves Recreation Center, 33 E Glendale Rd,63119

We will have a table for SLWGS and will be promoting Pond-O-Rama and membership.





## **SLWGS** President's Corner



Enjoying Spring yet?? I just walked the garden and noticed the water lily pads just coming up, the koi fish is stirring a bit and many of the spring bulbs are blooming. All of this on a fine spring morning on the 9<sup>th</sup> of April as it is snowing a miniature blizzard! Spring weather in the Midwest is so unpredictable.

If you did not make the March meeting, you missed out on a very informative talk on Container Gardening by Kim Gamel. There seems to be an entire gardening world out there just focused on what can be done with container plants. I suggested to Kim she purchase a large container and put some water into it......I didn't need to say more. She did give me the motivation to try my hand at container gardening this summer.

The board is moving forward with plans to have a Water Garden Society banquet in August and will provide details as they come available. Due to the Covid issues, our last banquet was in 2019, and hope the membership will turn out for this long-standing tradition. The Jewel Box lily pond volunteers I'm sure will have the display in perfect shape for your viewing.

A couple of reminders to our general membership; if you intend to attend the May 14<sup>th</sup> bus trip to "Hostas on the Bluff", please reserve a spot on the bus as soon as possible. We are limited to 20 riders and will be on a first come first served basis. Please email me at <u>Hatt8v92@aol.com</u>, text or call 314-495-4233 Robert Henson to reserve your spot. Include your name(s) and contact information and I will verify your reservation once received. Feel free to follow the bus if you wish to drive or carpool. Lunch will be available afterward.

#### **REMINDER:**

The Jewel Box water lily pond work day is scheduled for May 7<sup>th</sup> beginning at 9:00. You provide the coffee and I will have doughnuts available for the volunteers.

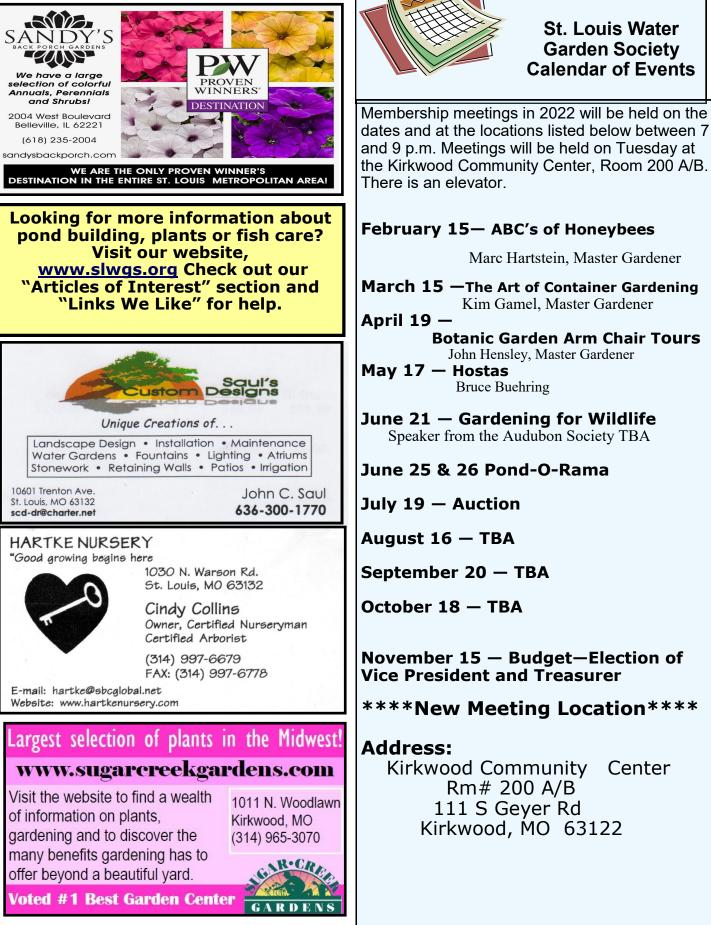
#### **REMINDER:**

Our guest speaker for the April meeting is John Hensley. I have attempted to get John to speak on several occasions in the past, but due to scheduling conflicts was not successful until now. John and his wife have photographed many botanical gardens both here and abroad. Please join us for his talk **"Armchair Tour of Botanical Gardens"** on April 19<sup>th</sup> at the Kirkwood Community Center.











St. Louis Water

**Garden Society** 

Calendar of Events

Marc Hartstein, Master Gardener





Saturday, May 7th at 9 am will be our date to move the hardy lilies from the mud bottom pond to the Jewel Box. The Parks Dept will have water in the ponds.

Please bring any carts or dollies, and shovels to help split any that have outgrown their pots. Also, if you want to take a piece of a hardy lily home, please bring a container or trash bag for transport.

If you have any friends or family that can help we could use them! We're not getting any younger! The more people the less the time it takes and less back issues. LOL.

Contact me with any questions.

Kay Miskell km99@att.net








COUPON

Sasket Bucks \$10 off your purcha





3295 Charbonier Rd. St. Louis, MO 63031 www.landworksnet.com Email: landworks@sbcglobal.net

Aquasca



Pond, Waterfall & Landscape Construction Aquascape<sup>™</sup> 2012 Artist of the Year



Chris Siewing 636.223.2330 www.Re-CreateNature.com Facebook.com/NaturesReCreations







13801 Marine Ave. • Maryland Heights, MO 63043 (across the street from Creve Coeur Park)

#### SERVICES

- Landscape design, consultation, and installation
- Tree and shrub installation
- Products for all your landscaping needs
- Trees, shrubs, perennials, annuals, veggies, fruits, tropicals, and indoor plants
- Bagged and bulk soil, mulch, topsoil, and compost
- Bagged garden soil, fertilizers, and plant food
- Bulk rock, pottery, and more



SPRING HOURS (starting April 1) Mon.–Sat., 8a.m.–5 p.m. Sunday, 10 a.m.–4 p.m.

#### schmittelsnursery.com • (314) 469-8900






"THE AQUATIC SOURCE" • Unique Creations •

 Design – Installation – Maintenance ♦ Water Gardens / Features / Supplies

 Filtration Systems ♦ Ozone Systems ♦Pond less ♦ Faux ♦ Fountains

 scd-dr@charter.net
 636.300.1770

10601 Trenton Ave. St. Louis, MO 63132-1208





**Water Word** is usually published by the St. Louis Water Garden Society 10 times annually and is distributed to all members. The newsletter contains information about water gardening and fish-keeping, as well as information about SLWGS meetings and activities. Contributions of articles and photos are welcome and should be sent to the Water Word editor listed below. <u>Documents should be in common text formats, and photos</u> <u>should be in high resolution (300 dpi or</u> <u>higher) jpeg format</u>. The deadline for submissions is the first of each month.

Information about the Society, including how to join, can be found at our website, <u>www.slwgs.org</u> or from any of the officers and board members listed:

#### 2022 SLWGS Officers

President	
Bob Henson	(314) 495-4233 <u>hatt8v92@aol.com</u>
Vice President	. ,
Bryan Cox	(618) 593-4238 bcox741@gmail.com
Treasurer	. ,
Ginny Mueller	(314) 831-3063 vcmueller16@hotmail.com
Recording Secretary	
Sophia Cluck	(636) 530-1726 rodie0415@gmail.com

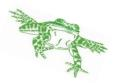
#### 2022 Board Members

Publicity Chairman Ginny Mueller Special Events Chairm	(314) 831-3063 n <b>an</b>	vcmueller16@hotmail.com		
Society Shirt Sales Chairman				
Gail Ábernathy	(314) 427-7076	abernat@swbell.net		
Librarian				
Betsy Meier	(636) 405-1120	lidodeck@att.net		
Membership/E-mail Chairman				
Gail Abernathy	(314) 427-7076	<u>abernat@swbell.net</u>		
Jewel Box Chairman				
Kay Miskell	(618) 344-6216	<u>km99@att.net</u>		
Water Word Editor				
Gail Abernathy	(314) 427-7076	<u>abernat@swbell.net</u>		
Website Chairman				
Ginny Mueller	(314) 831-3063	vcmueller16@hotmail.com		
AKCA / Koi USA Representative				
Tom Meier	(636) 405-1120	ufo.kites@att.net		
Pond-O-Rama Chairman				
Ginny Mueller	(314) 831-3063	vcmueller16@hotmail.com		
Parliamentarian		_		
Carol Greminger	(314) 487-9119	carolnron@att.net		
Historian		_		
Betsy Meier	(636) 405-1120	lidodeck@att.net		
Hospitality Chairman	. ,	-		
Bev Maschek	(314) 954-8616	maschek@sbcglobal.net		
Member-at-Large				

Greg Heck

(314) 302-0273 taraxacum44@gmail.com






## Let's Go On a Scavenger Hunt in St Louis

How well do you know Saint Louis? Let's see. Let's go on a scavenger hunt without leaving our warm and cozy home. Once spring comes we can explore.

I found this book at Christmas time. Some are easy. Some are hard. It was written by the owner of a local tour company, Dea Hoover. Let's get started. Note: I do not know the answers to very many. Some are obvious. Some are hard. Let's see how we do as a group.

Last months answers were: Adria's, 5101 Shaw Ave, Mudd's Grove, 302 W Argonne Dr, Kirkwood






When walking down Tucker, take a glance You might think you're in Paris, France, Watching folks pay their taxes and bills In a replica of the old Hotel DeVille!

## Save the date!

June 18th Carnivorous Show and Sale We will be meeting at Papillion Perennials (2906 Ossenfort Rd, Wildwood, MO 63038) from 9-2.



Name's the same as the home of the Pope For over 150 years it's given people hope. Patterned after Exeter Cathedral in England It was built the year after the Civil War ended.


## Membership Bonus

International Waterlily & Water Gardening Society (IWGS).

Here is the link to their site and the login information.

The login for IWGS (<u>www.iwgs.org</u>) is: SLWGS

Password is: slwgs20





## How to Avoid Fish Loss During Pond Cleanouts

# Spring is a happy and exciting time for water gardeners.

You're so excited for the season to begin that you don't even mind cleaning the pond yourself. In fact, you relish it. Anything to interact with your pond is a welcome activity!

- You drain the pond, carefully transport the koi to a temporary location, wash the rocks, check the pump, and clean the filters. Once the dirty work is done, you refill the pond, add appropriate water treatments, and carefully return the fish to their home. All looks good and you can't wait until it's warm enough to feed the fish and plant waterlilies.
- Keep in mind that being transferred from the pond to a holding tank and back again proves stressful for your finned friends. They need all the TLC they can get after their home

has been disrupted and scrubbed clean. The last thing you want to see after a pond cleanout is sick fish, or worse yet, dead ones.

- Fortunately, we have a list of tips you can follow to ensure your fish are handled as gently as possible and will have a great start to the pond season
  - Stop feeding fish one week prior to cleaning your pond.
  - Use a pond cleanout pump to transfer existing pond water to a holding tank where you'll house the fish when cleaning the pond.
  - When transferring fish from the pond to a holding tank, use a container as opposed to a net so that the fish remains in water during transport.
  - Place an <u>aerator</u> in the temporary holding tank that will house the fish.

In addition to an aerator, use a <u>Submersible Pond</u> <u>Filter</u> in the fishholding tank.

- Place a net over the temporary holding tank to keep the fish from jumping out.
- Check expiration date of all <u>water</u> <u>treatments</u> before adding them to your pond.
- If you have an <u>Automatic Dosing</u> <u>System</u>, use a <u>Protect for Ponds</u> treatment bag for the first month to help de-stress your fish and neutralize the water.
- If you don't have an Automatic Dosing System, you can use the pump-top bottle version of <u>Protect for</u> <u>Ponds</u>.

If you prefer to have a professional clean your pond, Please check with some of our advertisers.

> This article came from Aquascapes newsletter.







## Photo Tips for the Artist in You

#### Spectacular Spring Backdrops

What an award-winning spring! It is full of surprises and invokes a desire to learn the name of every new bloom that emerges on the land in the meadows, along the creek, etc. Every day something new presents its beautiful face for all to see in a blanket of bounty. The temperatures have been up and down, but the flowers' gently unfold blossoms. We see what redbuds, dogwoods, and magnolias can do in their natural state. It's simply glorious. Even if you never left your house in the last month, you still will have witnessed something amazing if you just looked out your kitchen window.

Spring provides many spectacular backdrops for your photos. What is a backdrop? It is what you see behind your image-what is in the background behind your subject matter. The splendor of the image of cherry blossoms in bloom is enhanced by the spring blue sky. The sky becomes a part of the image as the white clouds mimic the sweet white flowers.



Often the backdrop is the same as the subject when only a simple focus is given, as is true in the close-up of the forsythia. If there had been a bird in the foreground, then the forsythia would have been in the backdrop for it.

Another way to see the scene is to back up and



Find us on facebook and Instagram!

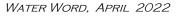


capture the path that leads to your subject and to shift the focus to a wider view. What has more impact on you, the scene that leads your eye into a focal point or the focal point handed to you? Play with giving people the ability to walk the path that you took to get to your image.



This is the spring to find a place to capture spring flowers and seek the more unusual ones that emerge under the forsythia and around the glade. Put it on your schedule before the blaze of summer snatches these tender souls, and the weeds that also bring blooms begin to emerge. Re-print from 2012 W.W.









## Inside this edition:

Botanic Garden Armchair Tours ......Page 1

### Also Inside

Pond-O-Rama	Page 2
SLWGS President's Corner	Page 3
SLWGS Calendar of Events	Page 4
Jewel Box Opening Day 5-7-2022	Page 5
2022 SLWGS Officers & Board Members	Page 6
Scavenger Hunt	.Page 7
Membership Bonus	.Page 7
How to Avoid fish loss during Pond Cleanou	ts Page 8
Photo Tips for the Artist in You Photo of the Month	U

## **Photo of the Month**



Start your plant gathering now at the nurseries. Before gems like this one are gone.